

Brand guidelines

March 2021 - Version 1









Introducing the visual identity



ShopKind brand values

Warm Authoritative

Friendly Approachable

Bold Trusted

Confident Vibrant

Kind Dynamic

Encouraging Caring

Final visual identity - the logotypes

Primary logo



Stacked logo



Hashtag logos





Icon only



Final visual identity - mono logotypes for black & white applications only

Primary logo

Grey CMYK: 60% Black RGB: 135; 135; 135





Reverse mono example



Stacked logo



Hashtag logos





Icon only



The logotypes - minimum excusion zone

Use half the width of the magenta smile to the top and bottom of the logo; the full width to the left and right hand sides.









How not to treat the logotypes







X Do not rotate

X Do not distort

X Do not stretch proportions



X Do not change to non-brand colours



X Do not apply drop shadows



X Do not apply 3D effects



X Do not fill with patterns, textures or images



X Do not colour components differently



X Do not line break or stack logotype differently to the provided stacked version



X Do not use the wordmark individually as a standalone logo

Colour palette



ShopKind Magenta

Pantone: Magenta C CMYK: C0/M100/Y0/K0

RGB: 217/2/125 HEX/HTML: D9027D



ShopKind Yellow

Pantone: 1235 C

CMYK: C0/M25/Y94/K0

RGB: 255/184/28 HEX/HTML: FFB81C




ShopKind Black

CMYK: C0/0/Y0/K100

RGB: 0/0/0

HEX/HTML: 27251F



ShopKind White

CMYK: CO/MO/YO/KO

RGB: 255/0/0

HEX/HTML: FFFFFF

Final visual identity - using the logotypes colour backgrounds

ShopKind logos should be used on only three backgrounds; white, magenta and yellow. The ShopKind visual brand should not be used on any other colour, pattern or photographic image.







Typeface

The recommended font family to be used on all ShopKind materials is Como. The font can be purchased from https://www.myfonts.com/search/como

Use Extrabold weight for headings and titles; Medium weights for body text. For body text a minimum of 9 point text on 11 point leading should be used. There are two standard weights that are available. In situations when Como is unavailable, please use the typeface Calibri, a standard font included with Microsoft Office.

Como Extrabold

abcdefghijklmnopqrstuvwxyz ABCDEFGHIJKLMNOPQRSTUVWXYZ 1234567890

Como Medium

abcdefghijklmnopqrstuvwxyz ABCDEFGHIJKLMNOPQRSTUVWXYZ 1234567890 !@£\$%^&*()- +?/:;.,"<>

Using retail partner logos with the visual brand assets

Retailers kindly supprting the ShopKind campaign, may use their own business logos alongside the ShopKind logo in the bottom white channel. Please respect the guidelines below, showing the recommended position and size of retail partner logos.

Shelf slider



A4 Poster



Overview of brand assets



- Facebook static social media graphic posts
- 1200px x 630px (not shown to scale)
- Logos shown larger in bottom channel for better impact on smartphone screens

Message 1 - 2x colourways





Message 2 - 2x colourways





- Twitter static social media graphic posts
- 1200px x 675px (not shown to scale)
- Logos shown larger in bottom channel for better impact on smartphone screens

Message 1 - 2x colourways





Message 2 - 2x colourways





- Instagram static social media graphic posts
- Square format 1080px x 1080px (not shown to scale)
- Logos shown larger in bottom channel for better impact on smartphone screens

Message 1 - 2x colourways





Example post



- Instagram static social media graphic posts
- Square format 1080px x 1080px (not shown to scale)
- Logos shown larger in bottom channel for better impact on smartphone screens

Message 2 - 2x colourways





- Instagram static social media graphic posts
- Vertical format 1080px x 1350px (not shown to scale)
- Logos shown larger in bottom channel for better impact on smartphone screens

Message 1 - 2x colourways





- Instagram static social media graphic posts
- Vertical format 1080px x 1350px (not shown to scale)
- Logos shown larger in bottom channel for better impact on smartphone screens

Message 2 - 2x colourways





- Instagram static social media graphic posts
- Instagram Stories format 1080px x 1920px (not shown to scale)
- Logos shown larger in bottom channel for better impact on smartphone screens

Message 1 - 2x colourways





Message 2 - 2x colourways





B. In-Store Environment (consumer facing)

- In-store Poster A4 Portrait (Print)
- 210mm x 297mm (width by height not shown to scale)





B. In-Store Environment (consumer facing)

- Shelf slider (Print)
- 200mm x 80mm (not shown to scale)





B. In-Store Environment (consumer facing)

- Screen graphics for self service tills size(s) TBC
- 1200px x 1200px square format example shown (not shown to scale)





C. Store Colleagues

- Staff Room Poster Option 1 A4 Portrait (Print)
- 210mm x 297mm (width by height not shown to scale)





C. Store Colleagues

- Staff Room Poster Option 1 A4 Portrait (Print)
- Blank white boxes featured for retailers to fill in their own reporting procedures
- 210mm x 297mm (width by height not shown to scale)





C. Store Colleagues

- Staff Badge A4 Portrait (Print)
- 80mm diameter (not shown to scale)





D. Industry

- Mailchimp header
- 1200px 842px





Thank you for your support

If you have any questions regarding these brand guidelines, please contact: acs@acs.org.uk or call 01252 515001

